#### Uniblitz® FS35

35mm Uni-Stable Optical Shutter



#### Overview

The Uniblitz FS series shutters are designed and optimized to operate directly from +5VDC and do not require a separate driver. Removing the +5VDC (0VDC) closes these shutters. A simple control circuit can be used to operate these shutter devices from a TTL trigger pulse. This control can be also accomplished with our new VLM1 TTL control interface (available soon).

This low-cost innovation provides the reliability of Uniblitz shutters (typical lifetime >300K cycles) at a single operating voltage.

**Need Support?** Please <u>visit our website</u> or email us at <u>info@uniblitz.com</u>.

Tel: <u>585-385-5930</u> | Toll-Free: <u>800-828-6972</u> | Fax: <u>585-385-6004</u> | 803 Linden Ave. Rochester, NY 14625 Updated 1/20 | Datasheet Version 5.1 | ©2019 Vincent Associates

## Key Features

- 35mm aperture
- Default closed operation, +5VDC opens the shutter, 0VDC closes the shutter
- RoHS Compliant
- Transfer time on opening:

20.0 milliseconds

• Total opening time:

32.0 milliseconds

### **Product Options**

FS35 **2 3 4 5 6** - **7** 

Ex: FS35S2C0L-EC

- 1 Shutter Series:
- **FS35:** Normally Closed
- FSR35: Normally Open
- 3 Housing: 1
- 1: Un-Housed
- 2: Half-Housed
- 3: Fully-Housed
- 4 Blades: <sup>2</sup>

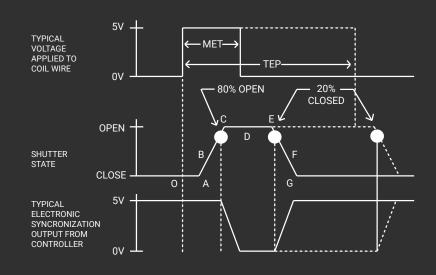
**2** Voltage:

• **S:** Standard 5VDC

- **C:** Black carbon impregnated plastic (C-PET)
- **T:** Low Energy (Teflon®)
- ZM: High Energy (AlMgF2) 3
- **5** Electronic Sync:
- 0: Omitted
- 1: Included
- **7** Encapsulated Coil:
- EC: Included 4
- Leave blank if not required

- **6** Connector:
- L: 18" flying leads

## **Shutter Timing**



FS35 (w/ 5VDC and C-PET blades) Time (msec.)					
O - A	Delay time on opening after current applied	12.0			
A - C	Transfer time on opening	20.0			
O - C	Total opening time	32.0			
C - E	Min. dwell time with min. input pulse	5.0			
B - F	Min. equivalent exp. time	24.0			
E - G	Transfer time on closing	18.0			
A - G	Total window time	43.0			
MET	Min. exposure time	30.0			
TEP	Typical exposure pulse	>30.0			

<sup>&</sup>lt;sup>1</sup> Various mounting methods are available depending on housing option – see Key Features on website

<sup>&</sup>lt;sup>2</sup> Other blade coating options may be available by special order.

<sup>&</sup>lt;sup>3</sup> Input side only; Teflon® coating is on opposite side to protect shutter blade surface. Light source must be input to the reflective side only.

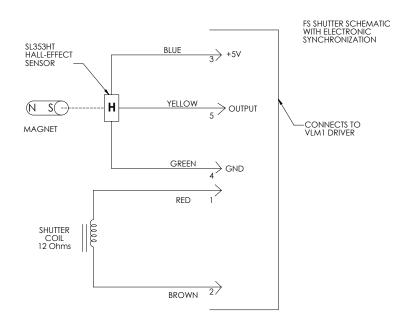
<sup>&</sup>lt;sup>4</sup> Vacuum compatibility up to 10E-10 Torr

## **Technical Specifications**

Coil Resistance	Voltage to Open	Hold Voltage
12 Ω	+5 VDC at 425mA	+5 VDC

<sup>1</sup>(Continuous/Burst) Continuous frequency rating specified at shutter's minimum exposure pulse. Burst frequency rating specified for four (4) seconds maximum with one (1) minute minimum between bursts.

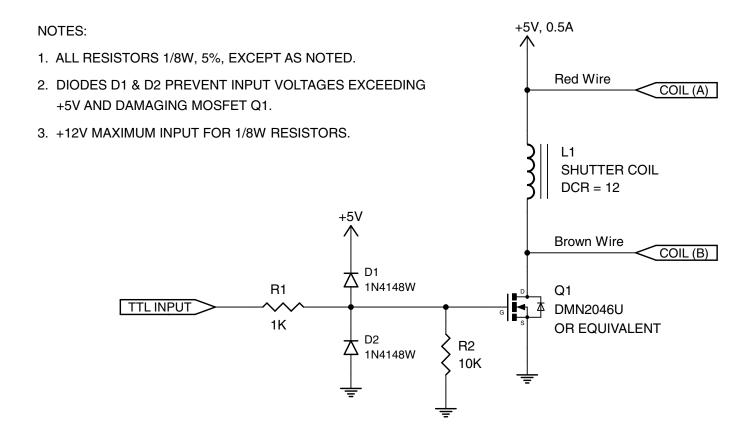
Series	Weight	Operating	Max. Opening	Max. Closing	Max. Freq. of	Number of
	(Unhoused/Half/Housed)	Temp.	Bounce	Bounce	Operation <sup>1</sup>	Shutter Blades
FS35	48.5 g / 116.0 g / 183.5 g	-40 - +65 °C	15%	15%	5 Hz / 10 Hz	5



The synchronization system for FS shutter devices incorporates a small magnet mounted to the driving mechanism and a Hall effect sensor. When the device achieves approximately 80% of full open, the magnet causes the Hall effect sensor to change state, producing a signal to indicate that the shutter has switched to the active state. Shown to the left is the FS series shutter schematic which incorporates the electronic synchronization system.

There is no connection to the designated synchronization pins when an electronic sync. is not selected.

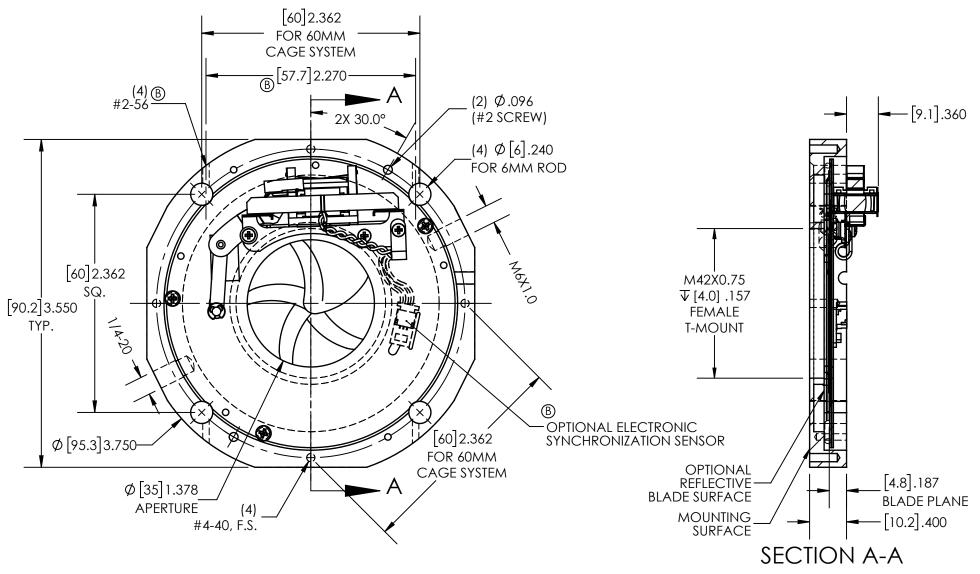
# **Typical Control Circuit**



This simple control circuit can be used to operate the shutter device from a TTL trigger pulse.¹ This control can be also accomplished with our new VLM1 TTL control interface, which will be available soon.

<sup>&</sup>lt;sup>1</sup>The shutter will not operate directly from a TTL signal.

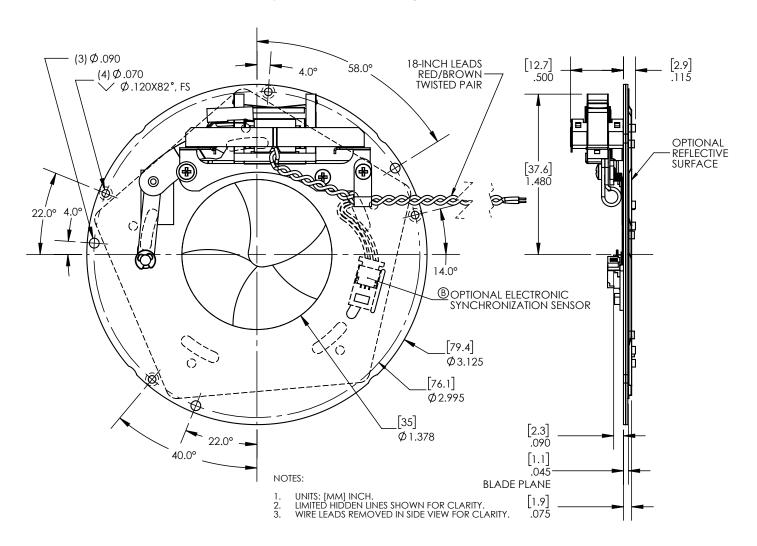
# Technical Drawings - FS35 (Half-Housed - FS35S2C0L)



#### NOTES:

- 1. UNITS: [MM] INCH.
- 2. LIMITED HIDDEN LINES SHOWN FOR CLARITY.
- 3. LEADS WIRES REMOVED FOR CLARITY.

# Technical Drawings - FS35 (Un-Housed - FS35S1C0L)



# Technical Drawings - FS35 (Housed - FS35S3C0L)

